SIEMENS

Data sheet


3SU1400-1AA10-1FA0



Contact module with 2 contact elements, 1 NO+1 NC, screw terminal, for front plate mounting

1. (1	
product brand name	SIRIUS ACT
product designation	Contact module
product type designation	3SU1
Contact block/ lampholder	
socket design	other
General technical data	
product function positive opening	Yes
insulation voltage rated value	500 V
degree of pollution	3
type of voltage	
 of the operating voltage 	AC/DC
 of the input voltage 	AC/DC
surge voltage resistance rated value	6 kV
protection class IP	
 of the enclosure 	IP40
 of the terminal 	IP20, clamping screw tightened
shock resistance	
 according to IEC 60068-2-27 	sinusoidal half-wave 15g / 11 ms
 for railway applications according to EN 61373 	Category 1, Class B
vibration resistance	
 according to IEC 60068-2-6 	10 500 Hz: 5g
 for railway applications according to EN 61373 	Category 1, Class B
operating frequency maximum	3 600 1/h
mechanical service life (switching cycles) typical	10 000 000
electrical endurance (switching cycles) typical	10 000 000
thermal current	10 A
reference code according to IEC 81346-2	S
continuous current of the C characteristic MCB	10 A
Substance Prohibitance (Date)	10/01/2014
operating voltage	
● at AC	
— at 50 Hz rated value	5 500 V
— at 60 Hz rated value	5 500 V
at DC rated value	5 500 V
Power Electronics	
contact reliability	One maloperation per 100 million (17 V, 5 mA), one maloperation per 10 million (5 V, 1 mA)
Auxiliary circuit	
design of the contact of auxiliary contacts	Silver alloy
-	

number of NC contacts for auxiliary contacts lagging switching number of NO contacts for auxiliary contacts	1 0
	0
number of NO contacts for auxiliary contacts	
	1
 leading contact 	0
operational current at AC-12	
 at 24 V rated value 	10 A
 at 48 V rated value 	10 A
 at 110 V rated value 	10 A
 at 230 V rated value 	8 A
 at 400 V rated value 	8 A
operational current at AC-15	
• at 24 V rated value	6 A
 at 48 V rated value 	6 A
• at 110 V rated value	6 A
 at 230 V rated value 	6 A
 at 400 V rated value 	3 A
• at 500 V rated value	1.4 A
operational current at DC-12	
• at 24 V rated value	10 A
at 48 V rated value	5 A
at 10 V rated value	2.5 A
at 230 V rated value	1A
at 200 V rated value at 400 V rated value	0.3 A
at 500 V rated value	0.3 A
operational current at DC-13	
at 24 V rated value	3 A
at 24 V rated value at 48 V rated value	1.5 A
• at 110 V rated value	0.7 A
	0.7 A 0.3 A
at 230 V rated value	
at 400 V rated value	0.1 A
• at 500 V rated value	0.1 A
Connections/ Terminals	
type of electrical connection	screw-type terminals
type of connectable conductor cross-sections	
solid with core end processing	2x (0.5 0.75 mm ²)
solid without core end processing	2x (1.0 1.5 mm ²)
 finely stranded with core end processing 	2x (0.5 1.5 mm ²)
 finely stranded without core end processing 	2x (1,0 1,5 mm²)
at AWG cables	2x (18 14)
tightening torque with screw-type terminals	0.8 0.9 N·m
Ambient conditions	
ambient temperature	
 during operation 	-25 +70 °C
during storage	-40 +80 °C
environmental category during operation according to IEC 60721	3M6, 3S2, 3B2, 3C3 (without salt spray), 3K6 (with relative humidity of 10 95%, no condensation in operation permitted)
Installation/ mounting/ dimensions	
fastening method	front plate mounting
 of modules and accessories 	Front plate mounting
height	34 mm
width	9.8 mm
depth	49.7 mm
suitability for integration	
plastic enclosure	No
metal enclosure	No
Certificates/ approvals	
Certificates/ approvals General Product Approval	



https://mall.industry.siemens.com/mall/en/en/Catalog/product?mlfb=3SU1400-1AA10-1FA0

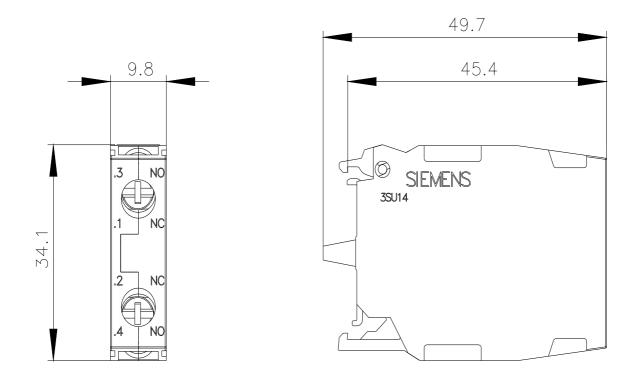
Cax online generator

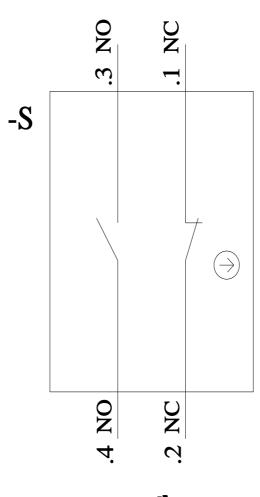
http://support.automation.siemens.com/WW/CAXorder/default.aspx?lang=en&mlfb=3SU1400-1AA10-1FA0

Service&Support (Manuals, Certificates, Characteristics, FAQs,...)

https://support.industry.siemens.com/cs/ww/en/ps/3SU1400-1AA10-1FA0

Image database (product images, 2D dimension drawings, 3D models, device circuit diagrams, EPLAN macros, ...) <u>http://www.automation.siemens.com/bilddb/cax_de.aspx?mlfb=3SU1400-1AA10-1FA0&lang=en</u>





last modified:

3/9/2022 🖸