
AtlasScientific Environmental Robotics

V 2.5 Revised 10/22

Gen 2 Industrial ORP Probe

Reads ORP Range -2000mV – 2000mV +/- 1mV Accuracy 95% in 1s Response time 1-99 °C Temperature range °C 100 PSI Max pressure 70m (230 ft) Max depth **Tinned leads** Connector Cable length **3 meters** Internal temperature sensor No Time before recalibration ~1 Year ~4 Years + Life expectancy



1980's — Today



Despite appearances THE KCl CREEP is really quite harmless.

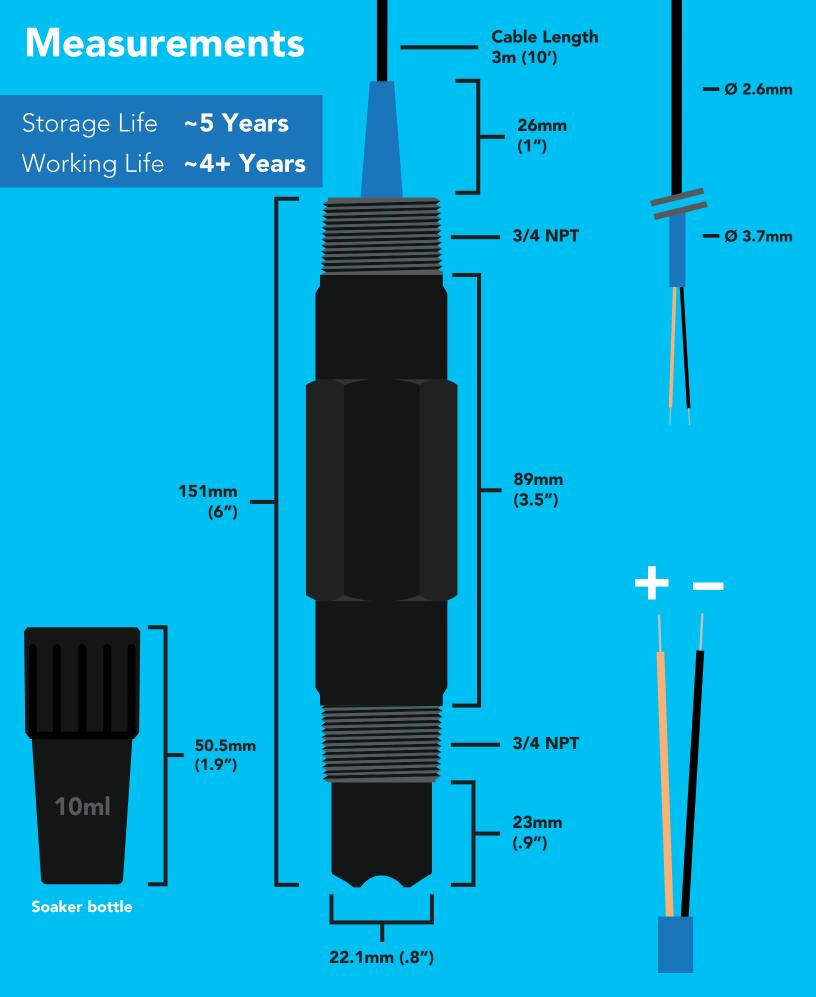
The white crystals you may find on your electrode are formed by potassium chloride (KCl) from the electrode filling solution. Rinse the KCl from the electrode with distilled water and proceed as usual. Dried KCl residue from ORP storage solution

Decades later... KCl continues to behave the same way.

If you encounter the "KCI CREEP" or, if your probe dried out during shipping; Simply rinse off your probe with water, and carry on.

Your probe is not damaged.



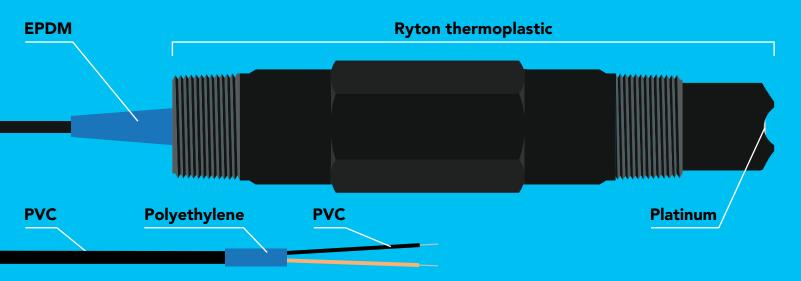




Specifications

Body material Max depth Cable length Tinned leads Weight Threading Sterilization Food safe Ryton thermoplastic 70m (230 ft) 3m (10 feet) Yes 295 grams (3/4") NPT Chemical only Yes

Materials




This ORP probe can be fully submerged in fresh or salt water, up to the Tinned leads indefinitely.



NSF/ANSI 51 Compliant



Atlas Scientific LLC, hereby certifies that,






Operating principle

ORP stands for **oxidation/reduction potential**. Oxidation is the loss of electrons and reduction is the gain of electrons. The output of the probe is represented in millivolts and can be positive or negative.

Just like a pH probe measures hydrogen ion activity in a liquid; an ORP probe measures electron activity in a liquid. The ORP readings represents how strongly electrons are transferred to or from substances in a liquid. Keeping in mind that the readings do not indicate the amount of electrons available for transfer.

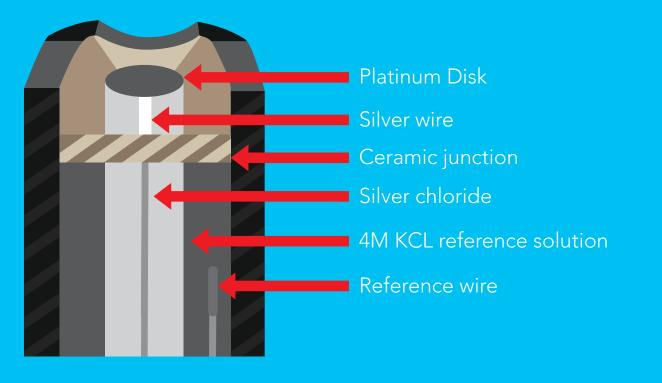


When reading the ORP of a liquid that has very few electrons available for transfer, ORP readings can appear to be inconsistent.

The water is unreactive and has only trace amounts of electron movement. These readings are equivalent to the readings you see with an unconnected multimeter.




An ORP probe has a platinum tip that is connected to a silver wire, surrounded by silver chloride. That silver wire is then connected to a KCL reference solution. Because platinum is an unreactive metal it can "silently observe" the electron activity of the liquid without becoming apart of whatever reaction is occurring in the liquid.



Atlas Scientific

An ORP probe is a passive device that detects a current generated from the oxidation or reduction chemical substances in water. This current (which can be positive or negative) is very weak and cannot be detected with a multimeter, or an analog to digital converter.



Result will Often read zero.

Result will Often read zero.

How often do you need to recalibrate an ORP probe?

Because every use case is different, there is no set schedule for recalibration.

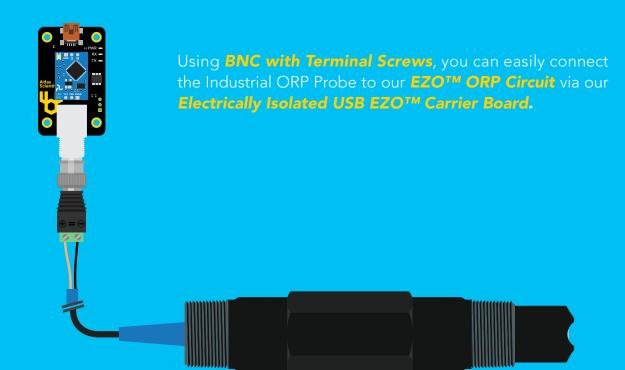
If you are using your probe in a fish tank, a hydroponic system or any environment that has generally weak levels of chemical reactions you will only need to recalibrate your probe once per year for the first 2 years. After that every ~6 months.

If you are using the ORP probe in batch chemical manufacturing, industrial process, or in a solution that is known to have strong chemical reactions, then calibration should be done monthly or in extreme cases after each batch.



How to connect the industrial ORP probe

The Atlas Scientific[™] Industrial ORP probe can be connected in several different ways. The following show two examples:





For industrial purposes, the Industrial ORP probe connects easily to our **IXIANTM ORP Transmitter.**



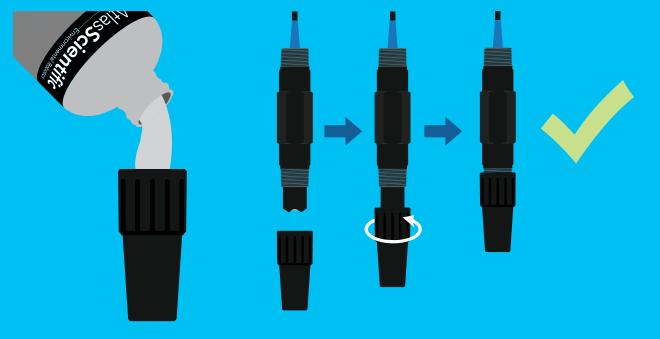
Once installed into your machine, the ORP probe must stay wet and cannot be allowed to dry out, this is why every Industrial ORP probe is shipped with a plastic cap containing ORP probe storage solution. The cap should remain on the probe until it is used.

Remove the Industrial ORP probe cap by turning it clockwise, and pulling the probe out.



Long term storage

When you are finished using the Industrial ORP probe, you can prepare the probe to be used again for a later date. First, make sure the probe cap still has ORP probe storage solution within it. If not, just add some from the ORP probe storage solution bottle. Tighten the cap back onto the probe by turning it counterclockwise.





Probe cleaning

Coating of the platinum tip can lead to erroneous readings including shortened span (slope). The type of coating will determine the cleaning technique. Soft coatings can be removed by vigorous stirring or by the use of a squirt bottle. Organic chemical, or hard coatings, should be chemically removed. A light bleach solution or even a 5 – 10% hydrochloric acid (HCl) soak for a few minutes, often removes many coatings. **Do not use abrasive materials on the ORP probe.**



